

## BACKGROUNDER

No. 3827 | APRIL 30, 2024 THOMAS A. ROE INSTITUTE FOR ECONOMIC POLICY STUDIES

# What Is Happening in This Unprecedented U.S. Labor Market? April 2024 Update

Rachel Greszler

### **KEY TAKEAWAYS**

The labor market is roughly back to its pre-pandemic state, but business optimism hit an 11-year low and labor shortages and inflation continue to plague employers.

The U.S. economy faces significant headwinds from inflation, unsustainable federal spending, and recent Biden Administration labor regulations.

With more than 2 million workers missing from the ranks of the employed, policymakers need to expand education alternatives and remove barriers to work. he Federal Reserve's increase in interest rates has reduced demand across the economy, somewhat alleviating staffing shortages. By some metrics, the labor market is roughly back to its pre-pandemic state. Yet, there are still more job openings than unemployed workers, and an estimated 2.3 million workers are missing from the ranks of the employed. These missing workers are holding back economic growth and exacerbating unsustainable federal deficits.<sup>1</sup> Moreover, the composition of those missing workers does not bode well for future individual, societal, and fiscal well-being.

This *Backgrounder* builds on the first four *Back-grounders* in this series, using data through March 2024 to examine the current U.S. labor market and employment trends among different groups of workers.<sup>2</sup> This update adds new analysis of longer-term trends in employment dating back to peak of employment in 2000.<sup>3</sup>

This paper, in its entirety, can be found at https://report.heritage.org/bg3827

The Heritage Foundation | 214 Massachusetts Avenue, NE | Washington, DC 20002 | (202) 546-4400 | heritage.org

Nothing written here is to be construed as necessarily reflecting the views of The Heritage Foundation or as an attempt to aid or hinder the passage of any bill before Congress.

### Labor Market Cooling to Pre-Pandemic Strength

When the COVID-19 pandemic began in March 2020, most people thought it would mark the end of an exceptionally strong labor market that included rising labor force participation rates, strong real-wage increases, and near-record-low unemployment in the years leading up to 2020. Yet, the opposite occurred; instead of workers not being able to find jobs, it quickly became employers who could not find workers. The post-pandemic labor market and workforce shortage is unprecedented in U.S. history.

Now, four years since the start of the pandemic—and after the equivalent of \$81,800 per household in new federal government debt and excessive inflation that has cost the average worker \$5,500 in lost real wages over the past three years—the labor market is roughly back on par with its pre-pandemic status. But while metrics like the unemployment rate and job openings are similar to those of four years ago, it appears that the federal government's outsized, prolonged, and sometimes harmful responses to the pandemic may have caused lasting damage to the workforce.

The COVID-19 pandemic warranted a sizeable short-term increase in federal spending, but it did not warrant a 45 percent explosion in federal debt over four years. The \$10.7 trillion increase in federal debt—\$81,800 per household—contributed to excessive inflation that peaked at 9.1 percent in June 2022.<sup>4</sup> In addition to fueling demand for goods and services, a significant portion of that spending increase went toward welfare-without-work benefits that encouraged idleness over employment. Thus, the deluge of federal spending simultaneously increased demand for goods and services while reducing the supply of workers available to meet that demand. Consequently, employers had to increase compensation to maintain a sufficient workforce, and that, in turn, led to further price hikes.

Beginning in March 2022, the Federal Reserve began increasing its target for the federal funds rate. That rate has risen from 0.25 percent in March 2022 to 5.5 percent in August 2023, which is where it currently stands today in April 2024. A result of that rate increase has been an easing of tightness in the labor market.

Job openings declined from a record-high 12.2 million in March 2022—at which point there where two job openings for every unemployed person—to 8.8 million job openings in February 2024, or 1.4 job openings per unemployed person.<sup>5</sup> This is still above the long-run average of 0.7 job openings per unemployed person between 2000 and 2024.

The National Federation of Independent Business's (NFIB's) March 2024 jobs report, titled "Small Business Job Openings Fall to Pre-Pandemic Levels," reported a general slowdown in hiring. The report's author,

### Job Openings Decline from All-Time Highs

There are still more job openings than unemployed workers.



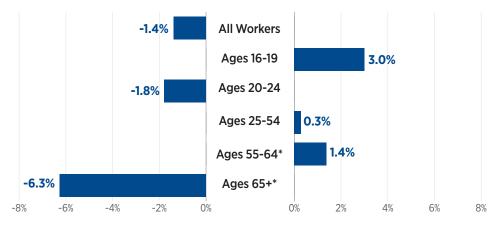
economist William Dunkelberg, noted, "Even with the slowdown in openings, the small business labor market remains tight, and owners continue to compete to retain and recruit employees."

In March, a net 37 percent<sup>6</sup> of all small businesses reported job openings that they could not fill.<sup>7</sup> This marks the lowest level since January 2021. Inflation and labor continue to dominate small business concerns, with 25 percent of owners citing inflation as their single greatest concern, 18 percent citing labor quality, and 10 percent citing labor costs.<sup>8</sup> A net 38 percent of small businesses reported raising compensation over the previous three months and a net 37 percent of businesses reported increasing their prices over the previous three months.<sup>9</sup>

Uncertainty over the future appears to be a significant concern for small businesses. The NFIB's small business optimism index fell to its lowest level since 2012 in March. A net negative 18 percent of business owners reported higher real sales volume over the past three months, meaning that 18 percent fewer business owners reported higher sales than reported lower sales. Businesses' profit outlooks are weak, with 29 percent fewer businesses reporting positive profit trends than those reporting negative trends.

## **Post-Pandemic Employment Gaps by Age**

DIFFERENCE BETWEEN CURRENT EMPLOYMENT AND WHAT EMPLOYMENT WOULD BE TODAY IF FEBRUARY 2020 EMPLOYMENT-TO-POPULATION RATIOS PERSISTED



\* The data for ages 55 to 64 and ages 65+ are only available on a non-seasonally-adjusted basis. While this includes seasonal fluctuations, the trends for these groups have followed consistent patterns. **SOURCE:** Bureau of Labor Statistics, "Databases, Tables & Calculators by Subject," https://www.bls.gov/data/ home.htm (accessed April 26, 2024).

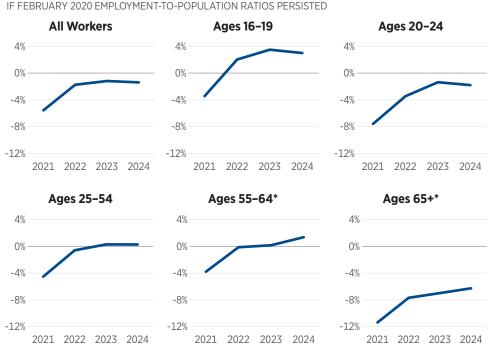
BG3827 🖀 heritage.org

## Employment Rates Unequally Low— Who Is In and Who Is Out?

Compared to pre-pandemic employment rates, 2.3 million fewer people are working today.<sup>10</sup> This is an increase in the number of missing workers from a 1.9 million gap in March 2023. While total employment—based on the employment-to-population ratio—is 1.4 percent lower today than four years ago, that decline is not consistent across different demographics.

At the beginning of the pandemic, lower-wage workers and working women who were caregivers were more likely to have lost jobs or dropped out of the labor force. Also, older workers faced greater health concerns from COVID-19, which affected their employment. Once the economy started opening back up, teenagers disproportionately took advantage of increased job opportunities and higher wages.

Today, post-pandemic employment declines are concentrated among young people, workers ages 65 and older, and childless individuals. Employment gains are strongest for teens, older workers ages 55 to 64, and parents—particularly mothers—with young children at home.



### **Post-Pandemic Employment Gaps by Age**

DIFFERENCE BETWEEN CURRENT EMPLOYMENT AND WHAT EMPLOYMENT WOULD BE TODAY IF FEBRUARY 2020 EMPLOYMENT-TO-POPULATION RATIOS PERSISTED

\* The data for ages 55 to 64 and ages 65+ are only available on a non-seasonally-adjusted basis. While this includes seasonal fluctuations, the trends for these groups have followed consistent patterns. **SOURCE:** Bureau of Labor Statistics, "Databases, Tables & Calculators by Subject," https://www.bls.gov/data/ home.htm (accessed April 26, 2024).

BG3827 Theritage.org

**Large Employment Decline for Early Career Americans.** Despite widespread availability of jobs across industries and skill levels, employers' increasing willingness to train workers, and large increases in starting compensation, young workers have experienced the largest employment declines aside from workers ages 65 and above.<sup>11</sup> Young workers between the ages of 20 and 24, who are traditionally just starting out their careers, have a troubling 1.8 percent employment gap, compared to a 0.3 percent employment *gain* for workers ages 25 to 54.<sup>12</sup>

The decline in employment among individuals ages 20 to 24 cannot be explained by an increase in higher education attendance. Undergraduate employment in the fall of 2023 was 4.0 percent *lower* (754,000 fewer students) than in the fall of 2019, demonstrating an even more problematic rise in the number of young Americans who are neither working nor attending school.<sup>13</sup> As education and work experience in the early years of adulthood are foundational for building careers and establishing effective work and lifestyle habits, this increase in apparent idleness or potentially harmful behaviors does not bode well for young Americans and the future workforce.

Reversing this decline in employment among workers who are just starting out their careers must include reducing work disincentives and expanding alternative education opportunities, along with other policies discussed in the final section, "Policies to Promote Better Education Options, Flexible Employment Opportunities, Rising Incomes, and Personal Well-Being."

**Ages 65+ Employment Decline.** At the other end of the age spectrum, employment among the oldest Americans—ages 65 and up—declined sharply at the onset of the pandemic and remains 6.3 percent lower than four years ago.<sup>14</sup> Interestingly, employment among Americans ages 55 to 64 is 1.4 percent higher today than prior to the pandemic.

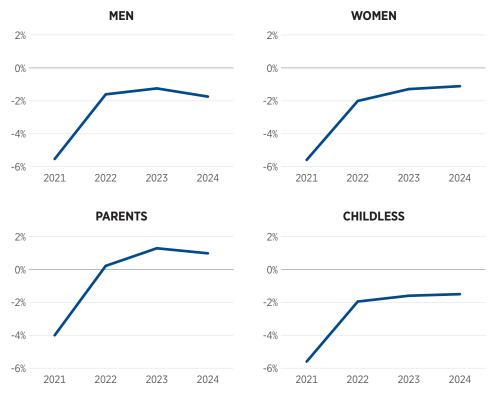
Early in the pandemic, the decline in older Americans' work was not surprising, considering their increased risks from COVID-19. Lasting declines can be explained by older Americans' earlier-than-planned retirements due to rapid home prices growth that boosted their nest eggs. An economic analysis that examined home prices and labor force participation by age across metropolitan areas concluded that "the Great Resignation among older workers can be fully explained by increases in housing wealth."<sup>15</sup>

The rise in employment among workers ages 55 to 64 could be explained, in part, by an increase in remote and flexible work opportunities that have made it easier for many people—particularly the most tenured workers to find employment that meets their desires and life circumstances. For older Americans, that could mean shifting from a traditional, in-office job to remote, independent work.

**Male vs. Female Employment Gaps.** Men's employment is down 1.7 percent since February 2020, while women's is down 1.1 percent. Looking just at workers in the 25-to-54 prime-age range, men's prime-age employment is flat while women's prime-age employment is up by 0.5 percent. This marks a significant change from the beginning of the pandemic when women were more likely to have lost jobs because they held a disproportionate share of service-sector jobs that were most affected by government shutdowns and were more likely to have stopped working to care for children. More flexible workplace policies, such as remote work options, alternative schedules, and new and expanded paid family leave benefits have almost certainly contributed to women's relative employment gains. As discussed below under

## Post-Pandemic Employment Gaps by Gender and Presence of Children

DIFFERENCE BETWEEN CURRENT EMPLOYMENT AND WHAT EMPLOYMENT WOULD BE TODAY IF FEBRUARY 2020 EMPLOYMENT-TO-POPULATION RATIOS PERSISTED



**NOTE:** "Parents" refers to those with children under age 18 at home; "Childless" refers to those without children under age 18 at home.

**SOURCE:** Bureau of Labor Statistics, "Databases, Tables & Calculators by Subject," https://www.bls.gov/data/ home.htm (accessed April 26, 2024).

BG3827 🖀 heritage.org

"Parents vs. Childless Workers," it appears that shifts in the ways people work and live may have eased parents' childcare struggles.

**Parents vs. Childless Workers.**<sup>16</sup> Early in the pandemic, school and childcare closures significantly disrupted parents'—predominantly mothers'—ability to work. Moreover, pandemic-related concerns and restrictions in nursing homes and hospitals meant that more workers, predominantly women, were having to spend time caring for older family members. Yet, the data reveal that while these were significant concerns and struggles, they did not disproportionately affect women's and parents' employment.

### TABLE 1

# **Employment Change by Gender, Presence of Children, and Age of Children**

DIFFERENCE BETWEEN CURRENT EMPLOYMENT AND WHAT EMPLOYMENT WOULD BE TODAY IF FEBRUARY 2020 EMPLOYMENT-TO-POPULATION RATIOS PERSISTED

Group	Employment Change	
All workers	-1.4%	
Men	-1.7%	
Women	-1.1%	
Workers with children	1.0%	
Workers without children	-1.5%	
Men with children under 18	0.6%	
Women with children under 18	1.3%	
Men without children under 18	-1.6%	
Women without children under 18	-1.4%	
Workers with children 6 to 17	0.0%	
Men with children 6 to 17, none younger	0.4%	
Women with children 6 to 17, none younger	-0.3%	
Workers with children under 6	1.9%	
Men with children under 6	0.9%	
Women with children under 6	3.1%	

**SOURCES:** Unpublished tabulations from the Bureau of Labor Statistics Current Population Survey, and Bureau of Labor Statistics, "Databases, Tables & Calculators by Subject," https://www.bls.gov/data/home.htm (accessed April 26, 2024).

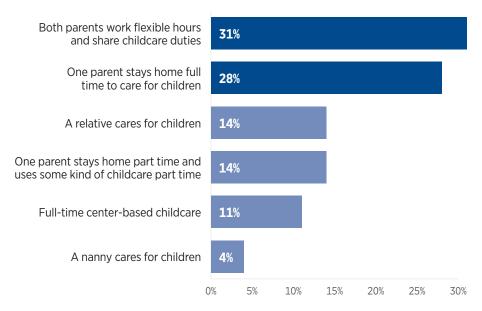
BG3827 🖀 heritage.org

Table 1 provides a breakdown of the post-pandemic employment gaps for various groups of workers based on sex, as well as presence and age of children.<sup>17</sup>

Despite the narrative that parents' employment was disproportionately harmed by school and childcare closures, the data do not reveal that to have been the case, as parents have consistently experienced smaller employment gaps than those without children under 18 at home. Currently, workers without children have a 1.5 percent employment gap, while workers with children have an employment surplus of 1.0 percent.

## Post-COVID-19 Childcare Preferences Shift Toward Home, Family, and Work Flexibility

PREFERENCES OF PARENTS WITH CHILDREN AGES 0 TO 4



NOTE: Percentages do not sum to 100 due to rounding.

**SOURCE:** Wendy Wang and Jenet Erickson, "Homeward Bound: The Work-Family Reset in Post-COVID America," Institute for Family Studies, August 2021, https://ifstudies.org/ifs-admin/resources/final-ifsparentsreport.pdf (accessed April 26, 2024).

BG3827 🖀 heritage.org

Throughout the pandemic, parents whose youngest child was under age six tended to experience smaller employment gaps than parents whose youngest child was between ages six and 17, or school-age. As of March 2024, employment of parents with children under age six had fully recovered and was 1.9 percent above February 2020 rates, while employment of parents with children ages six to 17 was unchanged. An increase in homeschooling since the pandemic could play a role in the employment of parents with children ages six to 17, which includes a 0.4 percent increase in employment among men and a 0.3 percent decrease in employment among women.

Of particular note is the fact that employment of women with children under the age of six is up by 3.1 percent, which is more than three times the next largest employment gain of 0.9 percent among men with children under the age of six.

### TABLE 2

### **Childcare Arrangements of Families with Children**

Group	With Children Under Age 18	With Children Under Age 5
No formal childcare	61%	35%
Relative cares for kids	22%	32%
Center-based childcare	8%	23%
Preschool	5%	14%
Non-relative care	4%	9%
Family daycare	3%	5%
Before/after school programs and summer camps	5%	2%
Head Start	1%	1%

**SOURCES:** Casey Eggleston et al., "Most Parents Don't Have Any Formal Childcare Arrangements," U.S. Census Bureau, November 29, 2023, https://www.census.gov/library/stories/2023/11/child-care.html (accessed April 26, 2024).

BG3827 Theritage.org

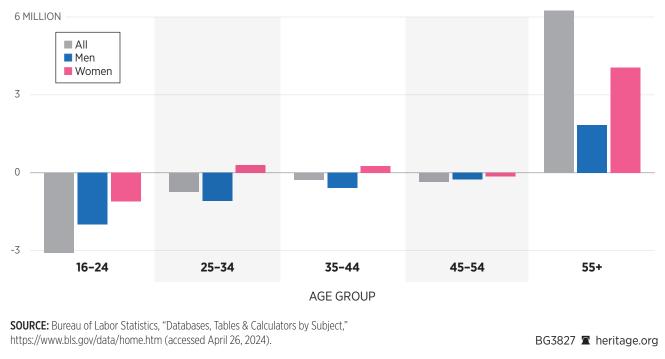
Multiple economic studies have shed light on the phenomenon of strong employment among parents of young children, essentially finding that childcare and family care struggles were real, but that they did not cause an excess decline in parents' employment.<sup>18</sup> Although it is too soon to know long-term trends, it appears that a silver lining of the pandemic has been to prompt workplace and lifestyle shifts that have eased childcare struggles. For example, increased remote and flexible work arrangements have allowed some parents to do away with formal childcare, and job and location changes have allowed more families to make flexible and family-based childcare arrangements.

A 2021 survey by the Institute for Family Studies asked parents of children under age five about their ideal work and childcare preferences. The most common preference—representing 31 percent of parents—was for parents to work flexible hours and share childcare duties.<sup>19</sup>

According to the most recent Census survey (December 2022), two of every three parents with children under age five either have no formal childcare (35 percent) or have a relative caring for their children (32 percent).<sup>20</sup>

## 21st-Century Employment Changes by Age and Gender

DIFFERENCE BETWEEN CURRENT EMPLOYMENT AND WHAT EMPLOYMENT WOULD BE TODAY IF JANUARY 2000 EMPLOYMENT-TO-POPULATION RATIOS PERSISTED



### Longer-Term Trends in Employment

Since peaking at 64.7 percent at the turn of the 21st century, the U.S. employment-to-population ratio has declined significantly, to 60.3 percent today. Part of this decline is the result of population shifts, with the baby boom population moving into retirement years when employment naturally declines. Employment among the prime working-age population (ages 25 to 54) is down by 1.2 percentage points from its peak of 81.9 percent in 2000 (currently at 80.7 percent).

Despite the overall decline in employment, trends vary significantly based on age and gender. In particular, the drop in employment is entirely a younger-worker and male phenomenon. While older Americans' employment declined significantly in the four years since the COVID-19 pandemic began, older workers have experienced huge gains in employment since the turn of the century.

As Chart 6 shows, overall employment gaps are heavily concentrated among workers under age 35 (a gap of 3.8 million) and, especially, among those under age 25 (a gap of 3.1 million). Meanwhile, there are currently 6.2 million more Americans ages 55 and older working today than in 2000. (The sums of age-based and gender-based gaps in employment do not equal total employment changes due to shifts in demographics over time. These gaps provide only a snapshot comparison.)

Broken down by gender, men have experienced declines in employment across all age groups except for those ages 55 and older. Women's employment trends are mixed, with the youngest women experiencing a significant employment gap, prime-age women experiencing smaller and generally positive changes, and older women experiencing very large employment gains.

The enormous decline in employment among Americans under age 25, and men under age 35, is significant and troubling. While an increase in college enrollment can explain part of the decline in employment among young Americans, it does not explain it all, and the fact that women account for a rising share of college enrollment exacerbates the decline among young men compared to young women.<sup>21</sup>

### **Potential Causes of Employment Declines**

Many factors are contributing to a decline in employment in the U.S., both since the COVID-19 pandemic, and dating back to the employment peak of 2000. In addition to the aging of the baby boom population, other causes for employment declines include health factors, substance abuse and addiction, and cultural swings.

**Physical and Mental Health.** Despite improvements in medical technology and new pharmaceuticals that have saved lives and livelihoods in recent decades, and despite a shift toward less physically demanding work, Americans' physical and mental health appears to be weighing on their ability to work. A 2018 study by the late Alan Krueger, economic advisor to President Barack Obama, found that physical and mental health limitations could be barriers to employment for about half of prime-age men not in the labor force.<sup>22</sup> A 2023 survey by the Bipartisan Policy Center found that 57 percent of prime-age men who are not working and not looking for work cite their physical or mental health as the reason why they are not working.<sup>23</sup>

**Opioid Epidemic.** Well before the COVID-19 pandemic, increased opioid use was considered a significant factor in declining labor force participation, particularly among men. Alan Kreuger's 2017 study found that increased opioid prescriptions could have been responsible for 43 percent of the decline in male labor force participation and 25 percent of the decline

in female labor force participation between 2000 and 2015.<sup>24</sup> Building on Krueger's work, an analysis by Ben Gitis and Isabel Soto of the American Action forum estimated that 919,400 prime-age workers were absent from the labor force and total employment was 878,200 lower in 2015 (than in 2000) as a result of opioid use.<sup>25</sup>

The negative impact of opioids is almost certainly even larger today. Amid social isolation, anxiety, and limited access to physical and mental health care, substance abuse shot up during the COVID-19 pandemic.<sup>26</sup> A study from the Federal Reserve Bank of Atlanta found that "increased substance abuse accounts for between 9 percent and 26 percent of the decline in prime-age labor force participation between February 2020 and June 2021."<sup>27</sup> Based on the 1.64 million-person decline in prime-age labor force participation over that period, this study suggests that the opioid epidemic accounted for the loss of between 148,000 and 426,000 prime-age workers from the labor force.<sup>28</sup> Since the opioid epidemic affects workers across all ages, incomes, races, and geographic locations, it likely accounts for an even larger total decline in labor force participation. A December 2022 study by Isabella Hindley of the American Action Forum estimated that opioids were responsible for the loss of 1.3 million of a total of 6.3 million missing workers in 2021.<sup>29</sup>

**COVID-19 Health Impacts.** Some people have experienced long-term health effects, so-called long COVID, that have prevented them from working for weeks, months, or even years after recovering from a COVID-19 infection. Evidence to date, however, suggests that COVID-19's impacts on the workforce may be normal—perhaps even less impactful than similar, non-COVID-19 illnesses that present similar symptoms. A study published in the Journal of the American Medical Association found that 39.6 percent of patients that tested positive for COVID-19 reported residual symptoms three months after their initial infection, while 53.5 percent of patients who experienced similar symptoms but tested negative for COVID-19 reported residual symptoms three months after their initial infection.<sup>30</sup>

To the degree that long COVID is affecting individuals' ability to work, the good news is that most people recover from significant symptoms over time. Survey data from the Census Bureau and the National Center for Health Statistics show that 1.7 percent of adults currently report having significant activity limitations from long COVID.<sup>31</sup>

**Technology-Enabled Distractions.** In the late 20th century, prime-age individuals without dependents had limited options for entertainment if they were not employed. Low-cost or no-cost leisure options were primarily watching scheduled TV shows or movies (there were no on-demand

options), reading, or physical exercise. Today, the options for low-cost, on-demand entertainment are seemingly endless, from video gaming to movie streaming to social media to pornography. While studies are increasingly revealing the harmful effects of these activities on mental and even physical health, the immediate entertainment comes before the onset of long-term consequences.

A 2017 economic analysis, "Declining Work Hours and the Rise in Young Men's Gaming," estimated that increased recreational computer and video game use could explain a decline in the hours of work among young men of between 1.5 percent and 3 percent—30 hours to 60 hours per year.<sup>32</sup> Given continued increases in recreational screen time, the impact is almost certainly larger today, and likely extends beyond young men.

## Policies to Promote Better Education Options, Flexible Employment Opportunities, Rising Incomes, and Personal Well-Being

The workforce has still not recovered from flawed policy responses to the COVID-19 pandemic that discouraged work and caused excessive inflation. The recent decline in employment exacerbated a trend that began more than two decades ago, at the turn of the 21st century.

Work and earned success are fundamental components of human happiness and flourishing. And strong employment is crucial to a country's well-being and endurance. Idle could-be workers generally fail to add to the economy, do not contribute to employment taxes, and often subtract from taxpayer resources. Personal and societal well-being, along with the federal government's unsustainable fiscal outlook, necessitate better education, workforce, and tax policies to promote work.<sup>33</sup>

The fact that employment gaps are concentrated in young and childless workers indicates that more alternative education and income opportunities are the solutions. Recent declines in employment among older Americans call for reducing barriers—including entitlement disincentives—to work. The strong rise in employment among parents—particularly mothers—with young children indicates that work flexibility is incredibly important, and that a costly new federal childcare entitlement would do little to increase employment.

To maximize employment, and simultaneously improve personal and societal well-being, policymakers need to remove government-imposed barriers to work and promote alternative education and flexible work opportunities. More than ever, massive and unsustainable federal spending—equal to almost \$47,000 per household in 2023—demonstrates that a bigger government is not the solution. Rather than expanding the government's influence over people's lives, policymakers should expand education and work opportunities so that people have more resources and freedom to pursue what is best for them and their families.

Federal and state policymakers should:

- **Make welfare work-oriented.** Work is crucial to breaking cycles of poverty and dependence, which is why the primary goal of welfare should be to help individuals and families to thrive by empowering them, through work, to earn a living that allows them to make their own decisions and pursue their own goals. Welfare benefits for work-capable individuals must be tied to work.
- Improve and integrate welfare and workforce programs. Navigating the web of more than 90 federal welfare and workforce programs can be a nightmare, and too often, those seeking help end up trapped in welfare instead of being assisted into work and upward mobility. Utah's successful "One Door" model has proven results in helping more Americans gain independence.<sup>34</sup> If U.S. employment matched that of Utah, there would be 12.6 million more people working today.<sup>35</sup> While many states would like to model their systems after Utah's, federal rules currently prohibit them from doing so. Policymakers should amend the bipartisan Stronger Workforce for America Act so that all states—not just a few—can pursue Utah's successful "One Door" welfare and workforce model.<sup>36</sup>
- Replace failed federal job-training programs with more effective private, state, or local programs. The federal government spends billions of dollars each year on job-training programs that fail to provide workers with education and experience that helps them to find and retain jobs. The Workforce Investment Act<sup>37</sup> and Job Corps<sup>38</sup> programs, for example, have had few positive employment effects.<sup>39</sup> Instead of wasting taxpayer dollars and workers' time on failed federal job-training programs, policymakers should allow workers to benefit from more effective employer-provided programs.<sup>40</sup>
- Expand apprenticeship programs by ending the government monopoly. Apprenticeships are a proven alternative to degree

programs, and a 2017 study estimated that the number of occupations commonly filled through apprenticeships could nearly triple, that the number of job openings filled through apprenticeships could expand eightfold, and that the occupations ripe for apprenticeship expansion could offer 20 percent higher wages than traditional apprenticeship occupations.<sup>41</sup> Yet, the Biden Administration cancelled new and expanding Industry-Recognized Apprenticeship Programs, proposed an apprenticeship regulation that prohibits two of three existing Registered Apprenticeship Programs, and issued an executive order that will discourage companies from enacting their own, non-government-registered apprenticeship programs.<sup>42</sup> In contrast to the Administration's restrictions on apprenticeships, the Apprenticeship Freedom Act<sup>43</sup> and the Training America's Workforce Act<sup>44</sup> would enable apprenticeships to expand across more industries, so that more young people can access on-the-job, paid education ending in a successful career.

- **Reform accreditation to provide more post-secondary options.** Current federal student loans and grants crowd out alternative, and often more effective, education options by limiting where students can use federal aid. The Higher Education Reform and Opportunity (HERO) Act would decouple federal student loans and grants from the federal accreditation process so that federal student aid could follow students to institutions *and* individual courses that are credentialed under a state's accreditation system. This would allow students to have a more customized higher education experience, enter the labor market sooner, and reduce debt burdens.<sup>45</sup>
- Phase out federal subsidies for higher education to unleash more effective, lower-cost alternatives. Employers report that college graduates increasingly lack the skills they need for the workplace. Federal subsidies for higher education inflate total costs, reduce the returns to higher education, and allow higher education institutions to get away with failing to provide relevant education. The U.S. Department of Education should stop adding gasoline to the fire and allow private financial institutions to pick up any gap in new loans and financial aid.
- **Prohibit blanket student-loan "forgiveness."** The more than threeyear pause on student-loan repayments reduced the incentive to work,

and permanent forgiveness would encourage idleness and apathy in education and work pursuits. Congress should immediately prohibit the Biden Administration's plans<sup>46</sup> for back-door student-loan forgiveness, which would be inflationary, morally hazardous, regressive, and tip the scales away from more effective education alternatives.<sup>47</sup>

### • Review and eliminate unnecessary occupational licensure

**laws.** In theory, licensure laws protect the public from unqualified or unscrupulous practitioners; in practice, many state licensure schemes act as cartels that protect incumbents from competition.<sup>48</sup> Licensure laws are especially harmful to younger and lower-income individuals and the more than one in four American adults that have a criminal record.<sup>49</sup> Requiring people to pay hefty fees and attend dozens or hundreds of hours of training before they can legally become barbers, bartenders, ballroom dance instructors, florists, or hair braiders limits work and income opportunities and drives up costs for consumers. State policymakers should review existing licensure laws and maintain only those that are truly necessary to protect consumers.

Protect independent work by codifying a bright-line test for • employees vs. independent contractors. Increasingly, many Americans want or need more flexibility than a traditional nine-to-five job provides. And economic studies show that flexibility increases the number of people who can work, as well as the hours that people work.<sup>50</sup> More than half of the 64 million Americans who perform freelance work say that they are unable to work in a traditional job because of their personal health or their family caregiving needs.<sup>51</sup>A Biden Administration rule that took effect on March 11, 2024, could drastically restrict independent work opportunities.<sup>52</sup> A similar rule in California was estimated to reduce self-employment by 10.5 percent and total employment by 4.4 percent.<sup>53</sup> The 21st Century Worker Act would provide clarity and future certainty by establishing a brightline test, consistent across all federal laws, to determine who is an "employee" and who is an "independent contractor," based primarily on how much control an employer exerts over a worker and with deference to workers' preferred classifications in cases of ambiguity. Congress could also cancel the independent contractor rule by passing a Congressional Review Act (CRA) resolution of disapproval. Such resolutions have been introduced in both the Senate and the House, and the House passed a CRA resolution out of committee.

- **Prevent overtime rules from costing workers flexibility and income.** The Biden Administration finalized an overtime rule in April 2024 that will increase the salary threshold under which overtime rules generally apply by 65 percent, to about \$59,000 at the start of 2025. Although the stated objective is to increase workers' wages, the
  - 2025. Although the stated objective is to increase workers' wages, the unintended consequences for workers will likely include lost flexibility, limited or no remote work capabilities, lost benefits, less predictable paychecks, and lower total compensation.<sup>54</sup> Congress should amend the Fair Labor Standards Act to either clarify that it did not intend for the Department of Labor to create a salary threshold or to specify which type and level of salary threshold it intends. Congress could also cancel the overtime rule by passing a CRA resolution of disapproval.
- Allow accessible, affordable, and portable worker benefits. The average worker will change jobs 12 times throughout his career, but no one wants to roll over his 401(k) plan or change health insurance 12 times. Current policies make it difficult for workers to obtain portable benefits. Congress and the Administration should remove barriers to obtaining traditional workplace benefits, such as retirement savings and health and disability insurance, by making them portable from job to job.
- Eliminate Social Security's retirement earnings test. Social Security's misunderstood earnings test is perceived by workers as a 50 percent tax on their earnings, which causes people to work less, and thus earn less, than they otherwise would.<sup>55</sup> Policymakers should eliminate this paternalistic and economically detrimental policy so that older Americans are not discouraged from working and earning more.
- Enact the Save Local Business Act to protect the franchising pathway to entrepreneurship. About 790,000 individually owned franchise operations employ 8.4 million workers across the U.S. In March 2024, a federal district court announced that it will vacate the Biden Administration's "joint employer" rule that threatened to upend the franchise business model. While that prevents this particular rule from taking effect, administrative flip-flopping creates uncertainty and limits small business growth. The Save Local Business Act<sup>56</sup> would prevent future flip-flopping by codifying the long-standing precedent that a person or entity is an employer of an employee only if that person or entity exercises direct and immediate control over the employee's essential terms and conditions of employment.

- **Prioritize workers' choices about unionization.** Congress should prioritize workers' choices and respect unions' resources by enacting the Workers Choice Act.<sup>57</sup> This would eliminate forced unionization laws and "exclusive representation" laws so that workers do not have to pay for representation they do not want, and unions do not have to use their resources to represent workers who do not pay union dues.<sup>58</sup>
- Enact the Employee Rights Act. This package of labor law modernizations, including many of the above recommendations, would help to increase employment by protecting existing and innovative work models, while respecting the rights of people to work in the ways that they prefer.<sup>59</sup>
- **Repeal the Davis-Bacon Act and end project labor agreement** • (PLA) requirements in federal construction projects. Even as the U.S. construction industry faces a workforce shortage of more than half a million workers, the Biden Administration implemented a 220-page Davis-Bacon Act rule that will limit the number of workers and companies that can work on federally funded construction projects. Even before this update, the Davis-Bacon Act was estimated to drive up federal construction costs by approximately 10 percent.<sup>60</sup> Similarly, PLA requirements drive up construction costs and generally restrict federal construction projects to unionized workers that represent fewer than 12 percent of all construction workers.<sup>61</sup> Congress should repeal the Davis-Bacon Act and PLAs. Absent full repeal, Congress should assign estimation of prevailing wage rates to the Bureau of Labor Statistics, which is capable of far more accurate wage calculations.62
- Expand accessible, affordable childcare. Childcare is critical for parents of young children who want or need to work, but it needs to be the type of care that parents want. The federal Head Start program for children from lower-income homes has mediocre outcomes and limited hours of operation, which means that it is often not a viable childcare solution for working parents.<sup>63</sup> Congress should allow parents to use federal childcare subsidies and Head Start funds at a provider of their choice.<sup>64</sup>
- **Remove barriers to work flexibility.** Congress should enact the Working Families Flexibility Act<sup>65</sup> so that lower-wage workers can

choose to accrue paid time off in exchange for overtime work. Congress should also remove an unintentional barrier in the Fair Labor Standards Act that makes it harder for businesses to offer childcare benefits.<sup>66</sup>

- Reduce government spending so inflation does not make workers poorer. The surge in federal government spending well beyond that necessitated by the COVID-19 pandemic undoubtedly fueled inflation. Over the past three years, inflation acted like a \$16,900 tax, taking away the entirety of workers' \$11,500 nominal wage gains as well as taking away an additional \$5,500 in purchasing power.<sup>67</sup> To get ahead, workers need real income gains. Congress must immediately reverse recent spending expansions and quickly move on to reform unfunded entitlements to prevent further erosion of workers' incomes through inflation and higher taxes needed to finance the federal government's growing debt.
- Boost jobs and incomes by preventing tax increase. When employees and employers can keep more of what they earn, they will work more and invest more, leading to more jobs and higher productivity. The Tax Cuts and Jobs Act (TCJA) not only allowed workers to keep more of their earnings; it also enabled employers to make investments that led to more jobs and higher wages. A 2021 Heritage Foundation analysis found that the TCJA resulted in annual wages of more than \$1,400 above trend.<sup>68</sup> Policymakers should extend the progrowth TCJA provisions and eliminate double taxes on investments that boost productivity and wages.<sup>69</sup>
- Make saving easier through universal savings accounts (USAs). Personal savings provide a cushion for unemployment and can help to move people into better employment opportunities, including through additional education and entrepreneurial ventures. Personal savings are also important for family needs like education, childcare, family and medical leave, and unexpected expenses. The current structure that requires families to save across multiple tax-preferred accounts for different purposes makes it harder—especially for lower- and middle-income families—to save. When people can save in one place for all their needs, they are far more likely to do so.<sup>70</sup> Congress should enact USAs so that workers can save money in a single, simple account for all their needs.

## Conclusion

Work and earned success are fundamental components of human flourishing, and strong employment is crucial to a nation's growth and endurance. Idle<sup>71</sup> could-be workers generally do not add to the economy, do not contribute to employment taxes, and can subtract from taxpayer resources. Idleness, particularly at young ages, can have lifelong consequences. Economic studies show that even short-term unemployment can lead to a decline in physical and mental well-being<sup>72</sup> and reduced fertility,<sup>73</sup> and that long-term unemployment tends to cause lower incomes, diminished career trajectories,<sup>74</sup> and higher rates of disability insurance receipts.<sup>75</sup> The decline in employment among young workers—including a loss of 3.1 million men under age 35 since 2000—is particularly troubling considering that these individuals have the majority of their lives ahead of them and should be climbing up the income ladder.

The labor market remains strong and is roughly on par with where it was before the pandemic. Yet, employers and workers face significant regulatory and fiscal headwinds. Small businesses report that inflation and labor quality and costs are their most important concerns, and employers' optimism for the future is at an 11-year low. Workers face new regulations that could limit independent work options, take away workplace flexibility, and restrict apprenticeship options. Moreover, expiring tax cuts could limit workers' future income growth.

Personal and societal well-being, along with the federal government's unsustainable fiscal outlook necessitate better education, workforce, and tax policies to promote work.<sup>76</sup> To maximize employment, and simultaneously improve personal and societal well-being, policymakers need to remove government-imposed barriers to work, alternative education, higher incomes, and more flexible work options.

More than ever, massive and unsustainable federal spending—equal to almost \$47,000 per household in 2023—demonstrates that a bigger government is not the solution to helping individuals and families. Rather than expanding the government's influence over people's lives, policymakers should expand education and income opportunities so that people have more resources and freedom to pursue what is best for them and their families.

**Rachel Greszler** is Senior Research Fellow in Workforce and Public Finance in the Thomas A. Roe Institute for Economic Policy Studies at The Heritage Foundation.

## Endnotes

- 1. Estimates of missing workers or the employment gap in this analysis are based on employment-to-population ratios. The gap equals the difference between actual employment today (based on the most recent employment data for March 2024) and what employment would have been based on the February 2020 employment-to-population ratio (and for longer-term trends, based on the January 2000 employment-to-population ratio).
- 2. This Backgrounder is the fifth of an ongoing series. The first four are: Rachel Greszler, "What Is Happening in This Unprecedented U.S. Labor Market?" Heritage Foundation Backgrounder No. 3677, December 8, 2021, https://www.heritage.org/jobs-and-labor/report/what-happening-unprecedented -us-labor-market; Rachel Greszler, "What Is Happening in This Unprecedented U.S. Labor Market? February 2022 Update," Heritage Foundation Backgrounder No. 3684, February 8, 2022, https://www.heritage.org/sites/default/files/2022-02/BG3684.pdf; Rachel Greszler, "What Is Happening in This Unprecedented U.S. Labor Market, July 2022 Update?" Heritage Foundation Backgrounder No. 3716, July 7, 2022, https://www.heritage.org /jobs-and-labor/report/what-happening-unprecedented-us-labor-market-july-2022-update; and Rachel Greszler, "What Is Happening in This Unprecedented U.S. Labor Market? Heritage Foundation Backgrounder No. 3716, July 7, 2022, https://www.heritage.org /jobs-and-labor/report/what-happening-unprecedented-us-labor-market-july-2022-update; and Rachel Greszler, "What Is Happening in This Unprecedented U.S. Labor Market? April 2023 Update," Heritage Foundation Backgrounder No. 3764, April 27, 2023, https://www.heritage.org/jobs -and-labor/report/what-happening-unprecedented-us-labor-market-april-2023-update.
- 3. This analysis calculates employment gaps based on employment-to-population ratios. The gap equals the difference between actual employment and what employment would have been each month based on the February 2020 employment-to-population ratio.
- 4. The total U.S. federal public debt was \$23.687 trillion on March 31, 2020, and \$34.586 trillion on March 31, 2024. U.S. Department of the Treasury, "Debt to the Penny Dataset," https://fiscaldata.treasury.gov/datasets/debt-to-the-penny/debt-to-the-penny (accessed April 16, 2024).
- 5. U.S. Bureau of Labor Statistics, "Job Openings and Labor Turnover Survey," https://www.bls.gov/jlt/ (accessed April 16, 2024).
- 6. "Net" figures represent the difference between owners reporting in the affirmative and those reporting in the negative, so in this case, 37 percent more business owners reported having job openings they cannot fill than those reporting that they do not have openings they cannot fill.
- 7. William C. Dunkelberg and Holly Wade, "Small Business Economic Trends," National Federation of Independent Business, March 2024, https:// strgnfibcom.blob.core.windows.net/nfibcom/SBET-Mar-2024.pdf (accessed April 22, 2024).
- 8. Ibid.
- 9. Ibid.
- 10. This labor market series, of which this is the fifth edition, calculates an "employment gap," which represents the difference between current employment levels for each specified group of individuals (based on the most recent March 2024 data) and what those levels would have been absent the pandemic, by assuming that employment-to-population ratios remained constant at their February 2020 levels. The overall employment-to-population ratio was 61.2 percent in February 2020 and 60.3 percent in March 2024.
- 11. Bureau of Labor Statistics, "Databases, Tables & Calculators by Subject: Employment–Labor Force Statistics– Current Population Survey," data available for download at https://www.bls.gov/data/home.htm (accessed April 8, 2024). Except as noted, the data displayed are seasonally adjusted.
- 12. The gain is the percentage by which current employment exceeds that of February 2020, based on employment-to-population ratios.
- 13. National Student Clearinghouse Research Center, "Current Term Enrollment Estimates: Fall 2022," February 2, 2023, https://nscresearchcenter.org /current-term-enrollment-estimates/ (accessed April 7, 2023).
- 14. Note: The data for ages 65 and older and for ages 55 to 64 are only available on a non-seasonally adjusted basis. However, the trends have remained consistent throughout the post-pandemic period.
- 15. Jack Favilukis and Gen Li, "The Great Resignation Was Caused by the COVID-19 Housing Boom," Sauder School of Business, University of British Columbia, January 24, 2023, https://papers.ssrn.com/sol3/papers.cfm?abstract\_id=4335860 (accessed March 1, 2023).
- 16. In addition to workers who do not yet have, or never had, children, the category of "childless workers" includes workers who have adult children or who have children under 18 who do not live with them.
- 17. The age-based data above and statistics for overall men and overall women come from a larger sample of publicly available data from the Bureau of Labor Statistics' (BLS's) Current Population Survey, whereas the data indicating the presence of children comes from a smaller sample of unpublished data from that same survey. The figures do not add up between the two surveys because the published data reveal a larger overall employment gap, and the employment totals do not add up due to the methodology of holding constant different employment-to-population ratios over time. According to the BLS, the unpublished tabulations are based on a very small number of observations and should be interpreted with extra caution.
- 18. See, for example, Jason Furman, Melissa Kearney, and Wilson Powell III, "How Much Have Childcare Challenges Slowed the US Jobs Market Recovery?" Peterson Institute for International Economics, May 17, 2021, https://www.piie.com/blogs/realtime-economic-issues-watch/how-much-have-childcare -challenges-slowed-us-jobs-market (accessed June 6, 2022), and Claudia Goldin, "Understanding the Economic Impact of COVID-19 on Women," National Bureau of Economic Research *Working Paper* No. 29974, April 2022, https://www.nber.org/papers/w29974 (accessed June 6, 2022).
- 19. Wendy Wang and Jenet Erickson, "Homeward Bound: The Work–Family Reset in Post-COVID America," Institute for Family Studies *Research Brief*, August 2021, https://ifstudies.org/ifs-admin/resources/final-ifsparentsreport.pdf (accessed March 28, 2024).

- 20. Casey Eggleston et al., "Most Parents Don't Have Any Formal Childcare Arrangements," U.S. Census Bureau, November 29, 2023, https://www.census .gov/library/stories/2023/11/child-care.html (accessed March 28, 2024).
- Between 2000 and 2023, total college enrollment increased by 3.63 million students, including 2.46 million women and 1.16 million men. Melanie Hanson, "College Enrollment & Student Demographic Statistics," Education Data Initiative, updated January 10, 2024, https://educationdata.org /college-enrollment-statistics (accessed April 23, 2024).
- Alan B. Krueger, "Where Have All the Workers Gone? An Inquiry Into the Decline of the U.S. Labor Force Participation Rate," *Brookings Papers on Economic Activity*, BPEA Conference Drafts, September 7 and 8, 2017, https://www.brookings.edu/wp-content/uploads/2018/02/kruegertextfa17bpea .pdf (accessed April 22, 2024).
- Sneha Puri and Jack Malde, "Delving into the Reasons Why Some Prime-Age Men Are Out of Work," Bipartisan Policy Center, February 29, 2024, https://bipartisanpolicy.org/blog/why-some-prime-age-men-are-out-of-work/#:-:text=Fifty-seven%20percent%20of%20prime,emotional%2C%20or %20behavioral%20health%20reason (accessed April 26, 2024).
- 24. Krueger, "Where Have All the Workers Gone?"
- 25. Ben Gitis and Isabel Soto, "The Labor Force and Output Consequences of the Opioid Crisis," American Action Forum, March 27, 2018, https://www .americanactionforum.org/research/labor-force-output-consequences-opioid-crisis/ (accessed March 7, 2023).
- 26. Republican Policy Committee, "Substance Use Has Risen During COVID-19 Pandemic," U.S. Senate, March 15, 2022, https://www.rpc.senate.gov/policy -papers/substance-use-has-risen-during-covid-19-pandemic (accessed March 7, 2023), and Ashley Abramson, "Substance Use During the Pandemic," American Psychological Association *Monitor on Psychology*, Vol. 52, No. 2 (March 2021), https://www.apa.org/monitor/2021/03/substance-use -pandemic#:-:text=According%20to%20the%20Centers%20for,the%20onset%20of%20the%20pandemic (accessed March 7, 2023).
- Jeremy Greenwood, Nezih Guner, and Karen Kopecky, "Did Substance Abuse During the Pandemic Reduce Labor Force Participation?" Federal Reserve Bank of Atlanta *Policy Hub* No. 5-2022, May 2022, https://www.atlantafed.org/-/media/documents/research/publications/policy-hub/2022/05/09 /05--did-substance-abuse-during-pandemic-reduce-labor-force-participation.pdf (accessed March 7, 2023).
- 28. Author's calculations using data on the population level ages 25 to 54 and prime-age labor force participation rate from: St. Louis Federal Reserve, Federal Reserve Economic Data (FRED), https://fred.stlouisfed.org/ (accessed March 7, 2023).
- 29. Isabella Hindley, "The Rise of Synthetic Opioids Could Explain Part of the Missing Workforce," American Action Forum, December 7, 2022, https://www .americanactionforum.org/research/the-rise-of-synthetic-opioids-could-explain-part-of-the-missing-workforce/#\_edn1 (accessed March 7, 2023).
- Lauren E. Wisk et al., "Association of Initial SARS-CoV-2 Test Positivity with Patient-Reported Well-Being 3 Months After Symptomatic Illness," *Journal of the American Medical Association*, December 1, 2022, https://jamanetwork.com/journals/jamanetworkopen/fullarticle/2799116 (accessed March 2, 2023).
- 31. National Center for Health Statistics, "Post-COVID Conditions," dataset, https://data.cdc.gov/d/gsea-w83j (accessed April 22, 2024).
- 32. Mark Aguiar et al., "Leisure Luxuries and the Labor Supply of Young Men," National Bureau of Economic Research *Working Paper* No. 23552, June 2017, https://www.nber.org/system/files/working\_papers/w23552/w23552.pdf (accessed April 23, 2024).
- 33. Rachel Greszler and John Schoof, "Blanket Loan Forgiveness, Loan Subsidies, and Failed Job-Training Programs Are Not the Answer to Worker Shortages and Inflation," Heritage Foundation *Backgrounder* No. 3707, June 1, 2022, https://www.heritage.org/education/report/blanket-loan -forgiveness-loan-subsidies-and-failed-job-training-programs-are-not.
- 34. Mason M. Bishop, "Utah Department of Workforce Services: A System Integration Model," American Enterprise Institute, August 2020, https://www .aei.org/wp-content/uploads/2020/08/Utah-Department-of-Workforce-Services.pdf?x91208 (accessed March 14, 2024).
- Author's calculations based on application of Utah's age-based employment-to-population ratios for 2023 to the U.S. total age-based population and employment-to-population ratios for 2023. Bureau of Labor Statistics, "Preliminary Data on Employment Status by State and Demographic Group," 2023, https://www.bls.gov/lau/ptable14full23.pdf (accessed April 24, 2024).
- 36. Rachel Greszler and Rachel Sheffield, "With Bipartisan Measure, Congress Could Expand Successful 'One Door' Policy on Welfare, Workforce," The Daily Signal, February 11, 2024, https://www.dailysignal.com/2024/02/11/this-bipartisan-measure-provides-opportunity-for-congress-to-expand -successful-one-door-policy-on-welfare-and-workforce/.
- 37. Sheena McConnell et al., "Providing Public Workforce Services to Job Seekers: 15-Month Impact Findings on the WIA Adult and Dislocated Worker Programs," Mathematica, May 30, 2016, https://mathematica.org/publications/providing-public-workforce-services-to-job-seekers-15-month -impactfindings-on-the-wia-adult (accessed April 4, 2022).
- David B. Muhlhausen, "Job Corps: An Unfailing Record of Failure," Heritage Foundation WebMemo No. 2423, May 5, 2009, https://www.heritage.org /jobsand-labor/report/job-corps-unfailing-record-failure.
- 39. Ibid.
- 40. In the case of federal job-training programs used as part of work requirements in means-tested aid programs, such as Temporary Assistance for Needy Families (TANF), food stamps, and housing, Congress should apply a pay-for-outcomes model. See Leslie Ford and Robert Rector, "Pay-for-Outcomes: Transforming Federal Social Programs to Expand Individual Well-Being," Heritage Foundation *Backgrounder* No. 3550, November 5, 2020, https://www.heritage.org/sites/default/files/2020-11/BG3550.pdf.

- 41. Joseph B. Fuller and Matthew Sigelman, "Room to Grow: Identifying New Frontiers for Apprenticeships," Harvard Business School and Burning Glass Technologies, November 2017, https://www.hbs.edu/managing-the-future-of-work/Documents/room-to-grow.pdf (accessed April 7, 2022).
- 42. "Biden to Apprentices: You're Fired," *The Wall Street Journal*, December 18, 2023, https://www.wsj.com/articles/department-of-labor-apprenticeship -rule-biden-administration-unions-ad7c7773 (accessed March 14, 2024).
- 43. H.R. 9509, Apprenticeship Freedom Act, 117th Congress, https://www.congress.gov/bill/117th-congress/house-bill/9509/text/ih?overview=closed& format=txt (accessed November 29, 2023).
- 44. S. 1213, Training America's Workforce Act, 118th Congress, https://www.congress.gov/118/bills/s1213/BILLS-118s1213is.pdf (accessed October 28, 2023).
- 45. Lindsey M. Burke and Stuart Butler, "Accreditation: Removing the Barrier to Higher Education Reform," Heritage Foundation *Backgrounder* No. 2728, September 21, 2012, https://www.heritage.org/education/report/accreditation-removing-the-barrier-higher-education-reform.
- 46. Adam Kissel and Madison Marino, "Biden's 'Plan C' Scheme for Canceling Student Loan Debt Also Gets an 'F," The Daily Signal, April 16, 2024, https:// www.dailysignal.com/2024/04/16/bidens-plan-c-scheme-canceling-student-loan-gets-f/.
- 47. Lindsey M. Burke, "Student Loan Forgiveness a Regressive Policy that Hurts Working Americans," The Daily Signal, November 17, 2020, https://www .heritage.org/education/commentary/student-loan-forgiveness-regressive-policy-hurts-working-americans.
- 48. Paul J. Larkin, Jr., "Public Choice Theory and Occupational Licensing," Harvard Journal of Law & Public Policy, Vol. 39, No. 209 (2016).
- 49. The Sentencing Project, "Americans with Criminal Records," Poverty and Opportunity Profile, August 2022, https://www.sentencingproject.org/app /uploads/2022/08/Americans-with-Criminal-Records-Poverty-and-Opportunity-Profile.pdf (accessed April 26, 2023).
- 50. Rachel Greszler, "The Value of Flexible Work Is Higher Than You Think," Heritage Foundation *Backgrounder* No. 3246, September 15, 2017, https://www .heritage.org/sites/default/files/2017-09/BG3246.pdf.
- 51. "Freelance Forward 2023," commissioned by Upwork, 2023, https://www.upwork.com/research/freelance-forward-2023-research-report#:-:text=The %20Upwork%20Research%20Institute%27s%202023%20Freelance%20Forward%20survey%2C,trillion%20in%20annual%20earnings%20to%20the %20U.S.%20economy (accessed April 24, 2024), and Adam Ozimek, "Freelance Forward Economists Report," commissioned by Upwork, 2021, https://www.upwork.com/research/freelance-forward-2021#:-:text=Upwork%E2%80%99s%202021%20Freelance%20Forward%20survey%20confirms%20 the%20finding.,the%20eight%20years%20that%20we%20have%20been%20surveying.?msclkid=af38e75aa94311eca0aa2072597d624b (accessed May 3, 2022).
- 52. Rachel Greszler and David Burton, Comment on the Department of Labor Wage and Hour Division's Proposed Rule: Employee or Independent Contractor Classification Under the Fair Labor Standards Act [RIN 1235-AA43], December 13, 2022, http://thf\_media.s3.amazonaws.com/2022 /Regulatory\_Comments/Comment%20Independent%20Contractor%20Greszler%20Burton.pdf.
- 53. Liya Palagashvili et al., "Assessing the Impact of Worker Reclassification: Employment Outcomes Post-California AB5," Mercatus Center, George Mason University, https://www.mercatus.org/research/working-papers/assessing-impact-worker-reclassification-employment-outcomes-post (accessed April 24, 2024).
- 54. Rachel Greszler, "How the Administration's Overtime Rule Could Cost Workers More Than They Gain—Including Flexibility and Income Security," Heritage Foundation *Backgrounder* No. 3802, December 19, 2023, https://www.heritage.org/jobs-and-labor/report/how-the-administrations -overtime-rule-could-cost-workers-more-they-gain.
- 55. In 2024, individuals who elect to receive early retirement benefits (available beginning at age 62) and who have not yet reached their normal retirement age (67 years for anyone born in 1960 or later) will have their benefits reduced by \$1 for every \$2 in earnings above \$22,320. Individuals subject to the earnings test later have their benefits recalculated upon reaching normal retirement age, at which point their benefits will rise to a level meant to replace the benefits that were previously withheld if they live to the average life expectancy. Most people do not realize that their benefits will increase in the future, and they perceive the earnings test as a pure 50 percent tax.
- 56. S. 1636, 117th Congress, Save Local Business Act, https://www.congress.gov/bill/117th-congress/senate-bill/1636 (accessed April 6, 2023).
- 57. H.R. 5147, 116th Congress, Worker's Choice Act of 2019, https://www.congress.gov/bill/116th-congress/house-bill/5147/text?r=7&s=1 (accessed March 25, 2023).
- 58. Rachel Greszler, "How Voluntary Labor Organizations Can Help Employees and Employers," Heritage Foundation *Issue Brief* No. 6011, September 14, 2020, https://www.heritage.org/sites/default/files/2020-09/IB6011.pdf.
- 59. Rachel Greszler, "The Pandemic Changed How We Work. It's Time for Labor Laws to Change, Too," The Daily Signal, March 22, 2022, https://www .dailysignal.com/2022/03/22/the-pandemic-changed-how-we-work-its-time-for-labor-laws-to-change-too/.
- 60. James Sherk, "Labor Department Can Create Jobs by Calculating Davis-Bacon Rates More Accurately," Heritage Foundation *Backgrounder* No. 3185, January 21, 2017, https://www.heritage.org/sites/default/files/2017-01/BG3185\_0.pdf.
- 61. David Ditch and Rachel Greszler, Comment Re: Federal Acquisition Regulation: Use of Project Labor Agreements for Federal Construction Projects [RIN 9000-AO40], October 17, 2022, http://thf\_media.s3.amazonaws.com/2022/Regulatory\_Comments/DitchGreszlerPLAComment10-18-22.pdf.
- 62. Rachel Greszler, "Why Congress Must 'Cancel' the Davis–Bacon Act," *The Washington Times*, April 5, 2021, https://www.washingtontimes.com/news /2021/apr/5/why-congress-must-cancel-the-davis-bacon-act/ (accessed January 10, 2022).

- 63. Lindsey M. Burke, "Federal Early Childhood Education, Care Doesn't Benefit Kids. Here Are the Facts," Heritage Foundation *Commentary*, February 19, 2019, https://www.heritage.org/education/commentary/federal-early-childhood-education-care-doesnt-benefit-kids-here-are-the-facts.
- 64. Rachel Greszler and Lindsey M. Burke, "Rethinking Early Childhood Education and Childcare in the COVID-19 Era," Heritage Foundation *Backgrounder* No. 3533, September 30, 2020, https://www.heritage.org/sites/default/files/2020-09/BG3533.pdf.
- 65. Rachel Greszler, "Mike Lee's Bill Would Boost Paid Family Leave Without Growing Government," The Daily Signal, April 11, 2019, https://www.heritage .org/jobs-and-labor/commentary/mike-lees-bill-would-boost-paid-family-leave-without-growing-government.
- 66. Under the Fair Labor Standards Act (FLSA), employers who provide any kind of onsite childcare or childcare subsidies must include the value of those benefits in employees' "regular rate" of pay calculations. This complicates and increases costs when workers who receive hourly wages work overtime because, instead of simply paying the worker 1.5 times the wage, employers must add on 1.5 times the hourly value of any childcare subsidy, even though those subsidies are usually fixed benefits. Policymakers should exclude childcare benefits from the "regular rate" of pay calculations, just as the law already excludes similar benefits, such as retirement contributions, and accident, health, and life insurance benefits. This would particularly benefit lower-income and middle-income workers who are most likely to receive hourly wages.
- 67. Figures do not add due to rounding. Author's calculations based on: U.S Bureau of Labor Statistics, "Real Earnings News Release," Table A-1: Current and real (constant 1982–1984 dollars) earnings for all employees on private nonfarm payrolls, seasonally adjusted, March 2023, https://www.bls.gov /news.release/realer.htm (accessed April 24, 2024). Between March 2021 and March 2024, the average weekly wage increased from \$1,052 to \$1,193. In inflation-adjusted dollars, the real average weekly wage fell from \$1,052 to \$1,012 (and reached a low of \$1,003 in April 2022).
- 68. Adam N. Michel, "The Tax Cuts and Jobs Act: 12 Myths Debunked," Heritage Foundation *Backgrounder* No. 3600, March 23, 2021, https://www.heritage .org/taxes/report/the-tax-cuts-and-jobs-act-12-myths-debunked.
- 69. Matthew D. Dickerson, "President Biden's Corporate Tax Increase Would Reduce Wages, Harm Economic Growth, and Make America Less Competitive," Heritage Foundation *Backgrounder* No. 3611, April 20, 2021, https://www.heritage.org/sites/default/files/2021-04/BG3611.pdf.
- 70. Adam N. Michel, "Universal Savings Accounts Can Help All Americans Build Savings," Heritage Foundation *Backgrounder* No. 3370, December 4, 2018, https://www.heritage.org/taxes/report/universal-savings-accounts-can-help-all-americans-build-savings.
- 71. "Idle could-be workers" refers to able-bodied individuals who are neither working for income nor working in roles, such as caring for children or family members, or volunteering their time and services to others.
- Richard Maier et al., "Effects of Short- and Long-Term Unemployment on Physical Work Capacity and on Serum Cortisol," *International Archives of Occupational and Environmental Health*, Vol. 79, No. 3 (2006), pp. 193–198, https://www.researchgate.net/publication/7485781\_Effects\_of\_short -\_and\_long-term\_unemployment\_on\_physical\_work\_capacity\_and\_on\_serum\_cortisol (accessed March 7, 2023).
- 73. Janet Currie and Hannes Schwandt, "Short- and Long-Term Effects of Unemployment on Fertility," *Proceedings of the National Academy of Sciences of the United States of America*, September 29, 2014, https://www.ncbi.nlm.nih.gov/pmc/articles/PMC4205620/ (accessed March 7, 2023).
- 74. Katharine G. Abraham et al., "The Consequences of Long-Term Unemployment: Evidence from Linked Survey and Administrative Data," National Bureau of Economic Research *Working Paper* No. 22665, revised February 2018, https://www.nber.org/papers/w22665 (accessed March 7, 2023).
- 75. Nicole Maestas, Kathleen J. Mullen, and Alexander Strand, "The Effect of Economic Conditions on the Disability Insurance Program: Evidence from the Great Recession," National Bureau of Economic Research *Working Paper* No. 25338, December 2018, https://www.nber.org/papers/w25338 (accessed March 7, 2023).
- 76. Greszler and Schoof, "Blanket Loan Forgiveness, Loan Subsidies, and Failed Job-Training Programs Are Not the Answer to Worker Shortages and Inflation."